

Multifunction sensor with 8 binary/analogue inputs for DIN rail

ZIO-RQUAD8 TECHNICAL DOCUMENTATION

FEATURES

- 8 analog/digital inputs configurable as temperature probe (NTC with customizable curve), motion sensor and binary input.
- 8 thermostats
- Total data saving on KNX bus failure.
- Dimensions 67 x 90 x 35mm (2 DIN units).
- Integrated KNX BCU.
- DIN rail assembly (EN 50022), through pressure.
- Conformity with the CE directives (CE-mark on the right side).

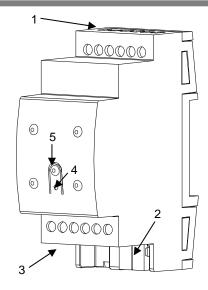


Figure 1: RailQUAD 8

1. Analog/Digital inputs 1 to 4	2. KNX connector	3. Analog/Digital inputs 5 to 8	
4. Programming LED		5. Programming button	

Programming button: short press to set programming mode. If this button is held while plugging the device into the KNX bus, it enters the safe mode.

Programming LED: programming mode indicator (red). When the device enters the safe mode, it blinks (red) every half second. During the start-up (reset or after KNX bus failure) and if the device is not in safe mode, it emits a red flash.

GENERAL SPECIFICATIONS CONCEPT		DESCRIPTION		
Type of device			Electric operation control device	
Voltage (typical)		29VDC SELV		
KNX supply	Voltage range		2131VDC	
	Maximum	Voltage	mA	mW
		29VDC (typical)	6.9	200.1
	consumption	24VDC ¹	10	240
	Connection type		Typical TP1 bus connector for 0.80mm Ø rigid cable	
External power supply		Not required		
Operation temperature		0°C +55°C		
Storage temperature		-20°C +55°C		
Operation humidity		5 95%		
Storage humidity		5 95%		
Complementary characteristics		Class B		
Protection class		III		
Operation type		Continuous operation		
Device action type		Type 1		
Electrical stress period		Long		
Degree of protection		IP20, clean environment		
Installation		Independent device to be mounted inside electrical panels with DIN rail (EN		
		50022)		
Minimum clearances		Not required		
	KNX bus failure		Data saving according to parameterization	
Response on KNX bus restart		Data recovery according to parameterization		
Operation indicator		The programming LED indicates programming mode (red).		
Weight		58g		
PCB CTI index		175V		
Housing material		PC FR V0 halogen free		

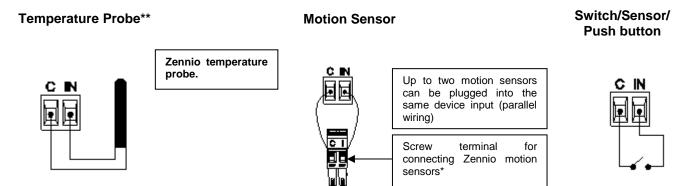
¹ Maximum consumption in the worst-case scenario (KNX Fan-In model)

INPUTS SPECIFICATIONS AND CONNECTIONS		
CONCEPT	DESCRIPTION	
Number of inputs	8	
Inputs per common	2	
Operation voltage	+3.3VDC in the common	
Operation current	1mA @ 3.3VDC (per input)	
Switching type	Dry voltage contacts between input and common	
Connection method	Screw terminal block	
Cable cross-section	0.5-2.5mm ² (IEC) / 26-12AWG (UL)	
Maximum cable length	30m	
NTC probe length	1.5m (up to 30m)	
NTC accuracy (@ 25°C) ²	±0.5°C	
Temperature resolution	0.1°C	
Maximum response time	10ms	

² For Zennio temperature probes.

INPUTS CONNECTION

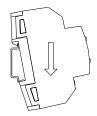
Any combination of the next **accessories** is allowed on the inputs:

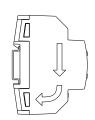


^{*} In case of using ZN1IO-DETEC-P sensor, its micro switch number 2 must be in Type B position.

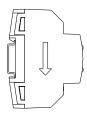
Attaching RailQUAD 8 to DIN rail:

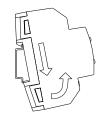


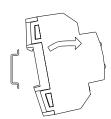




Removing RailQUAD 8 from DIN rail:







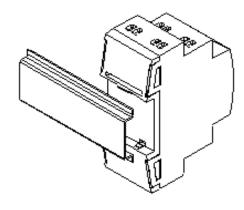


Figure 2: Mounting RailQUAD 8 on DIN rail



SAFETY INSTRUCTIONS

- Installation should only be performed by qualified professionals according to the laws and regulations applicable in each country.
- Do not connect the mains voltage nor any other external voltage to any point of the KNX bus; it would represent a risk for the entire KNX system. The facility must have enough insulation between the mains (or auxiliary) voltage and the KNX bus or the wires of other accessories, in case of being installed.
- Once the device is installed (in the panel or box), it must not be accessible from outside.
- Keep the device away from water (condensation over the device included) and do not cover it with clothes, paper or any other material while in use.
- The WEEE logo means that this device contains electronic parts and it must be properly disposed of by following the instructions at http://zennio.com/weee-regulation.

^{**} Zennio temperature probe or any NTC with known resistance values at three points in the range [-55, 150°C].